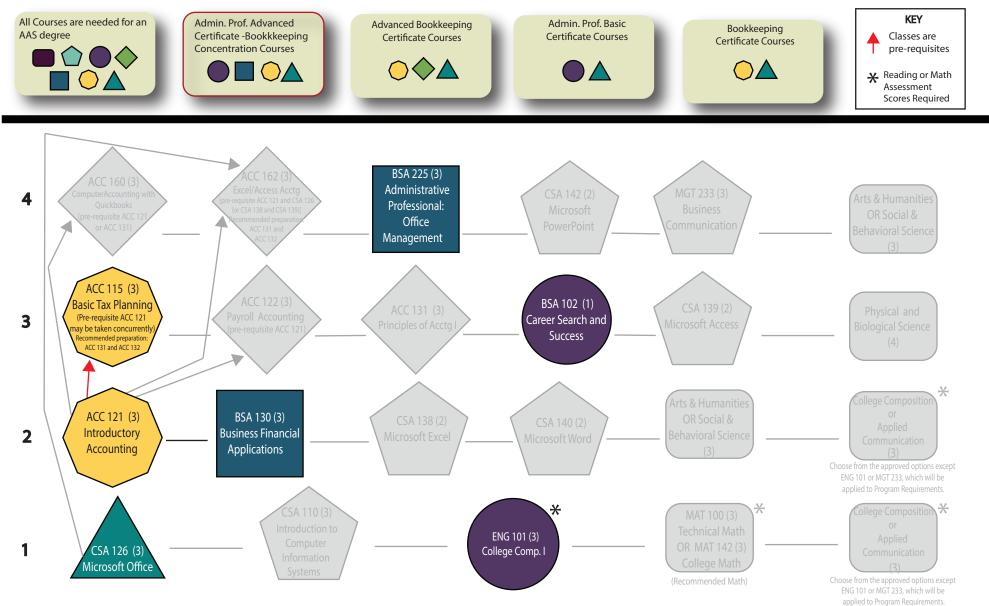
Administrative Professional - Advanced Certificate - Bookkeeping Concentration

19 CREDITS

Description: This flowchart is designed to display certificates embedded within degrees, and to quickly identify course prerequisites to assist in planning the order in which courses should be taken. The red arrow \rightarrow indicates when a course is a prerequisite for another course.

Instructions: This flowchart uses a bottom-up approach. Begin on Line 1 at the bottom of the chart. The General Education requirements are grouped together on the right of the chart, with program requirements to the left of the General Education requirements. The courses can be taken in any order, but if your goal is to achieve the Associate degree, it is recommended that you take all of the courses on Line 1, then all of the courses on Line 2, and so forth. You could also begin with courses in an embedded certificate(s), and progress to other requirements after certificate attainment.

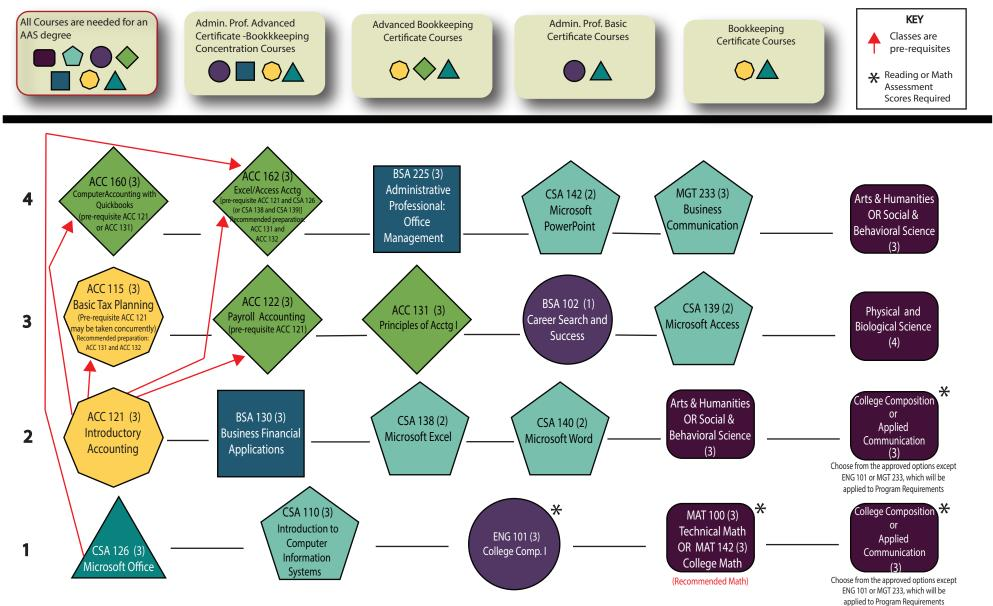


AAS Administrative Professional - Bookkeeping Concentration

64 CREDITS

Description: This flowchart is designed to display certificates embedded within degrees, and to quickly identify course prerequisites to assist in planning the order in which courses should be taken. The red arrow \rightarrow indicates when a course is a prerequisite for another course.

Instructions: This flowchart uses a bottom-up approach. Begin on Line 1 at the bottom of the chart. The General Education requirements are grouped together on the right of the chart, with program requirements to the left of the General Education requirements. The courses can be taken in any order, but if your goal is to achieve the Associate degree, it is recommended that you take all of the courses on Line 1, then all of the courses on Line 2, and so forth. You could also begin with courses in an embedded certificate(s), and progress to other requirements after certificate attainment.

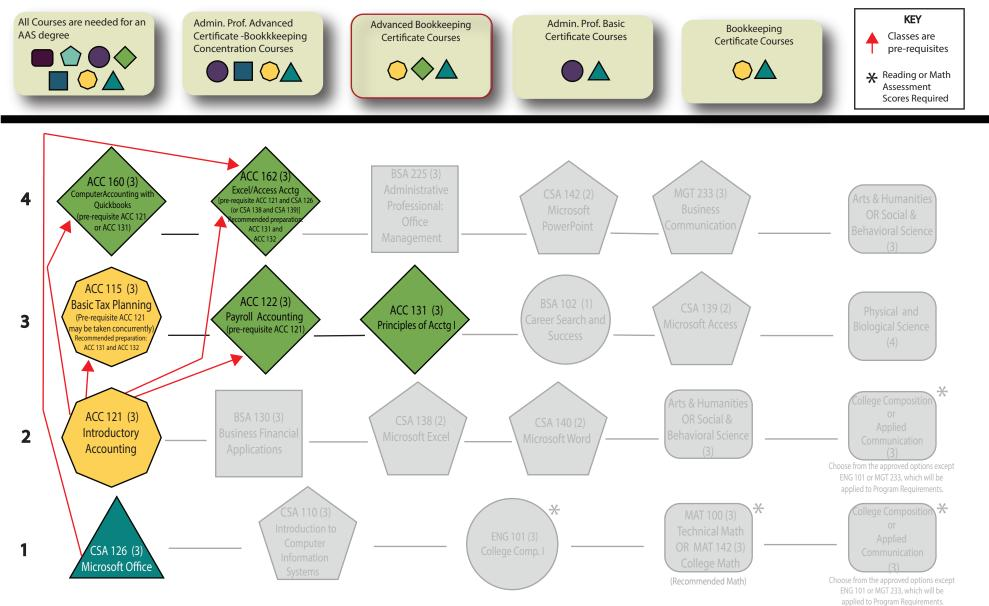


Advanced Bookkeeping Certificate

21 CREDITS

Description: This flowchart is designed to display certificates embedded within degrees, and to quickly identify course prerequisites to assist in planning the order in which courses should be taken. The red arrow \rightarrow indicates when a course is a prerequisite for another course.

Instructions: This flowchart uses a bottom-up approach. Begin on Line 1 at the bottom of the chart. The General Education requirements are grouped together on the right of the chart, with program requirements to the left of the General Education requirements. The courses can be taken in any order, but if your goal is to achieve the Associate degree, it is recommended that you take all of the courses on Line 1, then all of the courses on Line 2, and so forth. You could also begin with courses in an embedded certificate(s), and progress to other requirements after certificate attainment.

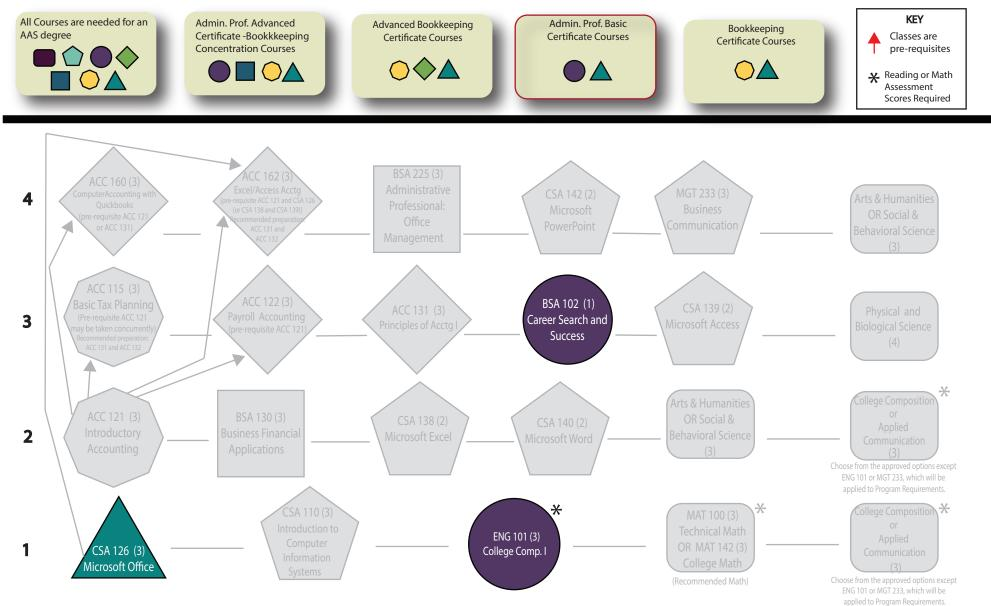


Administrative Professional - Basic Certificate

7 CREDITS

Description: This flowchart is designed to display certificates embedded within degrees, and to quickly identify course prerequisites to assist in planning the order in which courses should be taken. The red arrow \rightarrow indicates when a course is a prerequisite for another course.

Instructions: This flowchart uses a bottom-up approach. Begin on Line 1 at the bottom of the chart. The General Education requirements are grouped together on the right of the chart, with program requirements to the left of the General Education requirements. The courses can be taken in any order, but if your goal is to achieve the Associate degree, it is recommended that you take all of the courses on Line 1, then all of the courses on Line 2, and so forth. You could also begin with courses in an embedded certificate(s), and progress to other requirements after certificate attainment.



Bookkeeping Certificate

9 CREDITS

Description: This flowchart is designed to display certificates embedded within degrees, and to quickly identify course prerequisites to assist in planning the order in which courses should be taken. The red arrow \rightarrow indicates when a course is a prerequisite for another course.

Instructions: This flowchart uses a bottom-up approach. Begin on Line 1 at the bottom of the chart. The General Education requirements are grouped together on the right of the chart, with program requirements to the left of the General Education requirements. The courses can be taken in any order, but if your goal is to achieve the Associate degree, it is recommended that you take all of the courses on Line 1, then all of the courses on Line 2, and so forth. You could also begin with courses in an embedded certificate(s), and progress to other requirements after certificate attainment.

