
AAS Fire Science

60-72 CREDITS

Description: This flowchart is designed to review certificates embedded in degrees, and to quickly identify course prerequisites to assist in planning which courses should be taken first. The red arrows indicate when a class is a prerequisite for another class.

Instructions: This flowchart uses a bottom-up approach. Begin on Line 1 at the bottom of the chart. The General Education requirements are grouped together on the right of the chart, and the program requirements are to the left of the General Educations requirements. The courses can be taken in any order, but it is recommended that you take all of the courses on line 1, then all of the courses on line 2, and so forth if you know your goal is to achieve the Associates degree. You could also begin with the courses in the embedded certificates, and then work on the other requirements after you have achieved the certificate(s). Click the buttons below to view how the certificates are embedded in the Associates degree.




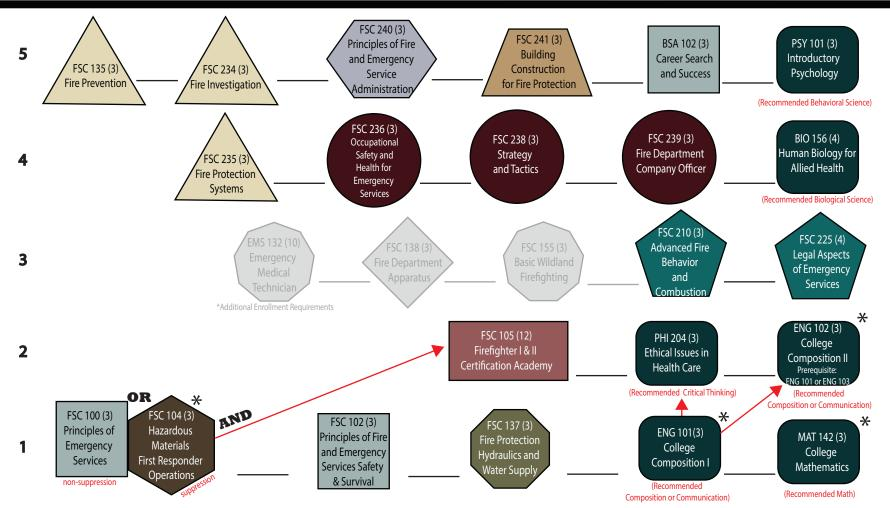














Fire Science - Basic Firefighter Certificate

28 CREDITS

Description: This flowchart is designed to review certificates embedded in degrees, and to quickly identify course prerequisites to assist in planning which courses should be taken first. The red arrows indicate when a class is a prerequisite for another class.

Instructions: This flowchart uses a bottom-up approach. Begin on Line 1 at the bottom of the chart. The General Education requirements are grouped together on the right of the chart, and the program requirements are to the left of the General Educations requirements. The courses can be taken in any order, but it is recommended that you take all of the courses on line 1, then all of the courses on line 2, and so forth if you know your goal is to achieve the Associates degree. You could also begin with the courses in the embedded certificates, and then work on the other requirements after you have achieved the certificate(s). Click the buttons below to view how the certificates are embedded in the Associates degree.




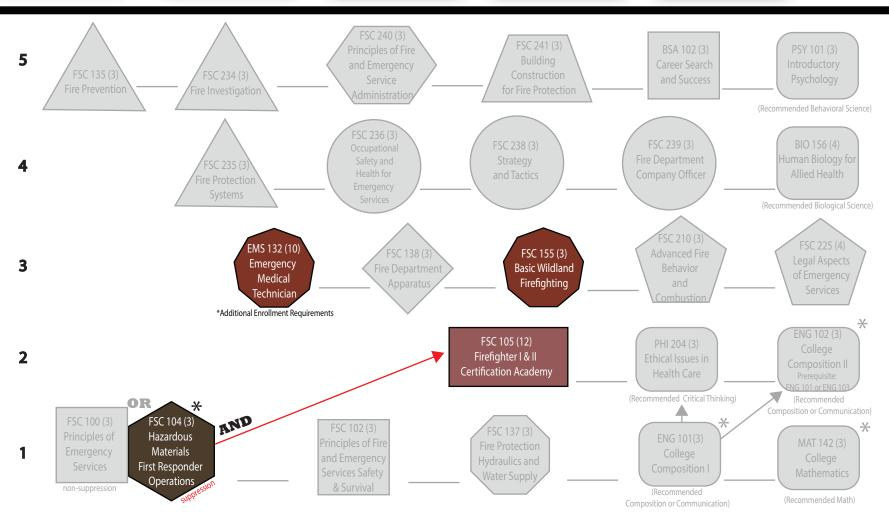




Complete these Courses for a Fire Science - Driver/Operator Certificate







Fire Science - Community Risk Manager Certificate

Description: This flowchart is designed to review certificates embedded in degrees, and to quickly identify course prerequisites to assist in planning which courses should be taken first. The red arrows indicate when a class is a prerequisite for another class.



Instructions: This flowchart uses a bottom-up approach. Begin on Line 1 at the bottom of the chart. The General Education requirements are grouped together on the right of the chart, and the program requirements are to the left of the General Educations requirements. The courses can be taken in any order, but it is recommended that you take all of the courses on line 1, then all of the courses on line 2, and so forth if you know your goal is to achieve the Associates degree. You could also begin with the courses in the embedded certificates, and then work on the other requirements after you have achieved the certificate(s). Click the buttons below to view how the certificates are embedded in the Associates degree.




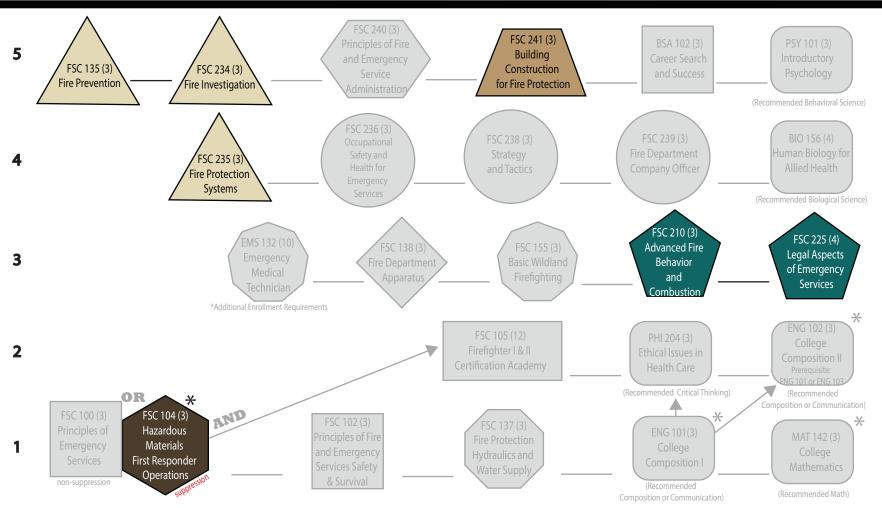




Complete these Courses for a Fire Science - Driver/Operator Certificate








Fire Science - Driver/Operator Certificate

Description: This flowchart is designed to review certificates embedded in degrees, and to quickly identify course prerequisites to assist in planning which courses should be taken first. The red arrows indicate when a class is a prerequisite for another class.



Instructions: This flowchart uses a bottom-up approach. Begin on Line 1 at the bottom of the chart. The General Education requirements are grouped together on the right of the chart, and the program requirements are to the left of the General Educations requirements. The courses can be taken in any order, but it is recommended that you take all of the courses on line 1, then all of the courses on line 2. and so forth if you know your goal is to achieve the Associates degree. You could also begin with the courses in the embedded certificates, and then work on the other requirements after you have achieved the certificate(s). Click the buttons below to view how the certificates are embedded in the Associates degree.




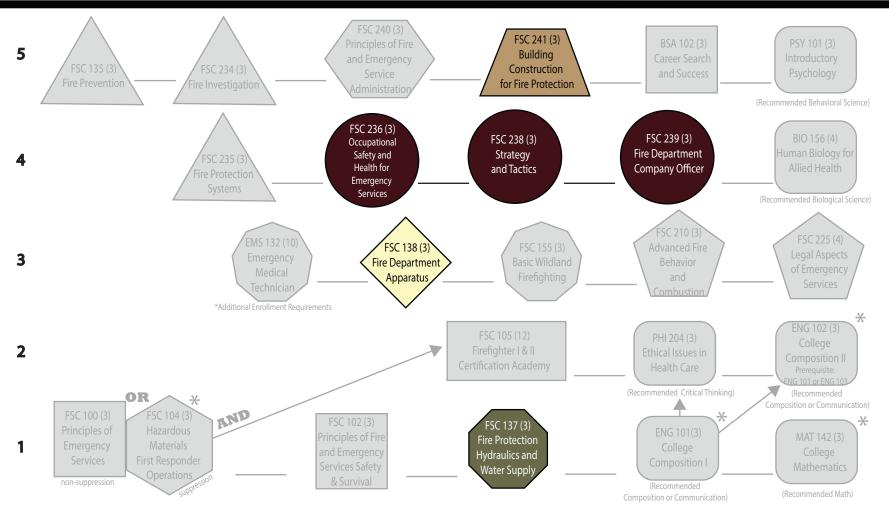













Fire Science - Officer/Manager Certificate

Description: This flowchart is designed to review certificates embedded in degrees, and to quickly identify course prerequisites to assist in planning which courses should be taken first. The red arrows indicate when a class is a prerequisite for another class.

Instructions: This flowchart uses a bottom-up approach. Begin on Line 1 at the bottom of the chart. The General Education requirements are grouped together on the right of the chart, and the program requirements are to the left of the General Educations requirements. The courses can be taken in any order, but it is recommended that you take all of the courses on line 1, then all of the courses on line 2. and so forth if you know your goal is to achieve the Associates degree. You could also begin with the courses in the embedded certificates, and then work on the other requirements after you have achieved the certificate(s). Click the buttons below to view how the certificates are embedded in the Associates degree.







Complete these Courses for a Fire Science - Driver/Operator Certificate



