Diesel Technician Certificate

30 CREDITS

Description: This flowchart is designed to display certificates embedded within degrees, and to quickly identify course prerequisites to assist in planning the order in which courses should be taken. The red arrow \longrightarrow indicates when a course is a prerequisite for another course.

Automotive Master Technician

Certificate Courses

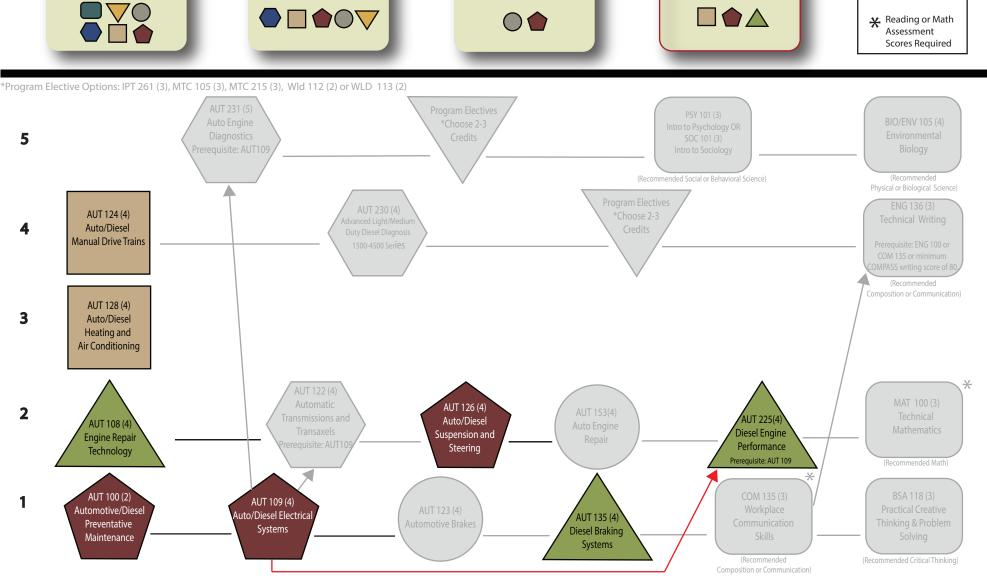
All Courses are needed for an

AAS degree

Instructions: This flowchart uses a bottom-up approach. Begin on Line 1 at the bottom of the chart. The General Education requirements are grouped together on the right of the chart, with program requirements to the left of the General Education requirements. The courses can be taken in any order, but if your goal is to achieve the Associate degree, it is recommended that you take all of the courses on Line 1, then all of the courses on Line 2, and so forth. You could also begin with courses in an embedded certificate(s), and progress to other requirements after certificate attainment. Click the buttons below to view how the certificates are embedded within the Associate degree.

Certificate Courses

Automotive Technician (MLR)



KEY

Classes are

pre-requisites

Diesel Technician Certificate

Courses

AAS Automotive Technology

63-64 CREDITS

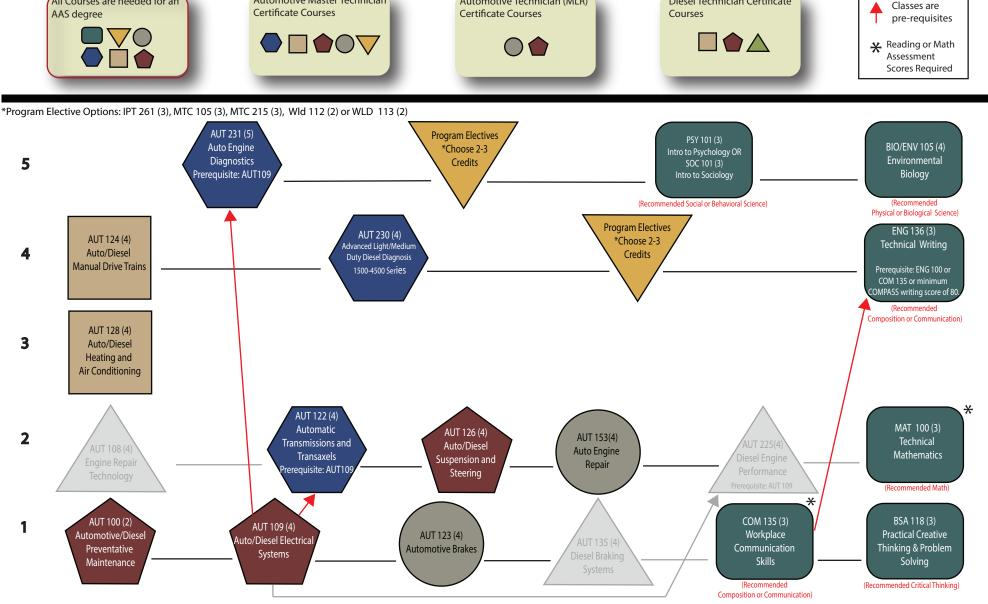
Description: This flowchart is designed to display certificates embedded within degrees, and to quickly identify course prerequisites to assist in planning the order in which courses should be taken. The red arrow indicates when a course is a prerequisite for another course.

Automotive Master Technician

All Courses are needed for an

Instructions: This flowchart uses a bottom-up approach. Begin on Line 1 at the bottom of the chart. The General Education requirements are grouped together on the right of the chart, with program requirements to the left of the General Education requirements. The courses can be taken in any order, but if your goal is to achieve the Associate degree, it is recommended that you take all of the courses on Line 1, then all of the courses on Line 2, and so forth. You could also begin with courses in an embedded certificate(s), and progress to other requirements after certificate attainment. Click the buttons below to view how the certificates are embedded within the Associate degree.

Automotive Technician (MLR)



KEY

Diesel Technician Certificate

Automotive Master Technician Certificate

44-45 CREDITS

Description: This flowchart is designed to display certificates embedded within degrees, and to quickly identify course prerequisites to assist in planning the order in which courses should be taken. The red arrow indicates when a course is a prerequisite for another course.

Automotive Master Technician

Certificate Courses

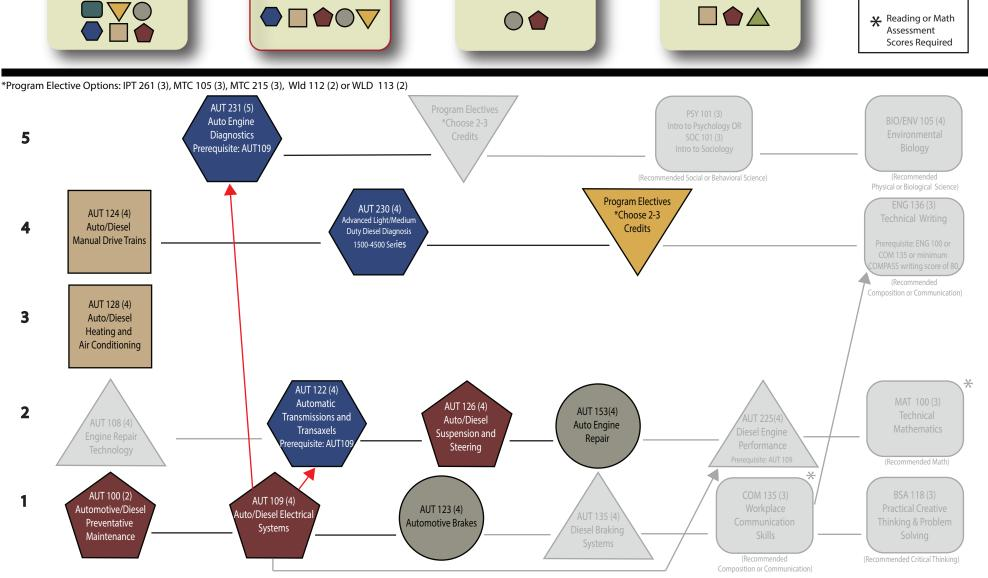
All Courses are needed for an

AAS degree

Instructions: This flowchart uses a bottom-up approach. Begin on Line 1 at the bottom of the chart. The General Education requirements are grouped together on the right of the chart, with program requirements to the left of the General Education requirements. The courses can be taken in any order, but if your goal is to achieve the Associate degree, it is recommended that you take all of the courses on Line 1, then all of the courses on Line 2, and so forth. You could also begin with courses in an embedded certificate(s), and progress to other requirements after certificate attainment. Click the buttons below to view how the certificates are embedded within the Associate degree.

Certificate Courses

Automotive Technician (MLR)



KEY

Classes are

pre-requisites

Diesel Technician Certificate

Courses

Automotive Technician (MLR) Certificate

18 CREDITS

Description: This flowchart is designed to display certificates embedded within degrees, and to quickly identify course prerequisites to assist in planning the order in which courses should be taken. The red arrow indicates when a course is a prerequisite for another course.

Automotive Master Technician

Certificate Courses

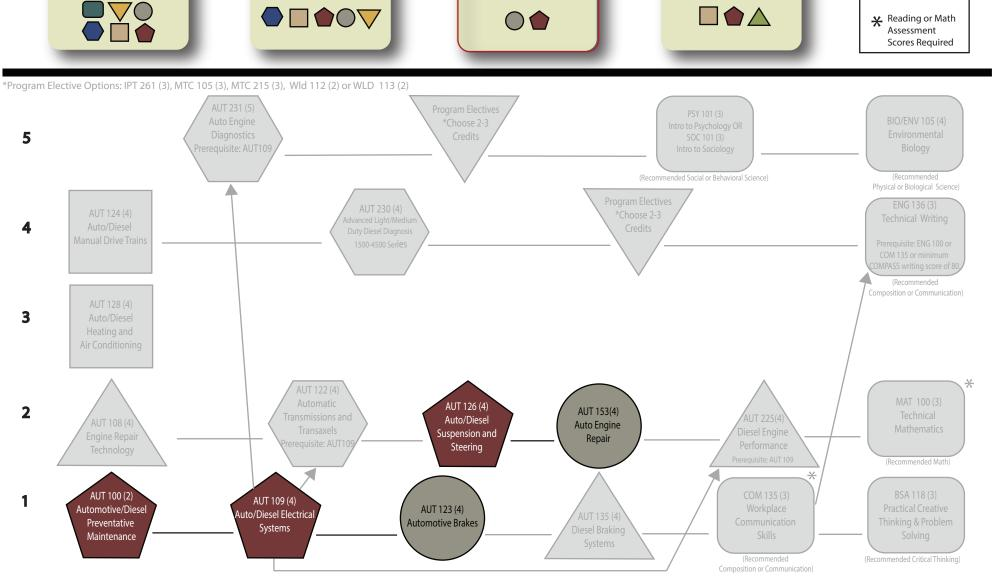
All Courses are needed for an

AAS degree

Instructions: This flowchart uses a bottom-up approach. Begin on Line 1 at the bottom of the chart. The General Education requirements are grouped together on the right of the chart, with program requirements to the left of the General Education requirements. The courses can be taken in any order, but if your goal is to achieve the Associate degree, it is recommended that you take all of the courses on Line 1, then all of the courses on Line 2, and so forth. You could also begin with courses in an embedded certificate(s), and progress to other requirements after certificate attainment. Click the buttons below to view how the certificates are embedded within the Associate degree.

Certificate Courses

Automotive Technician (MLR)



KEY

Classes are

pre-requisites

Diesel Technician Certificate

Courses