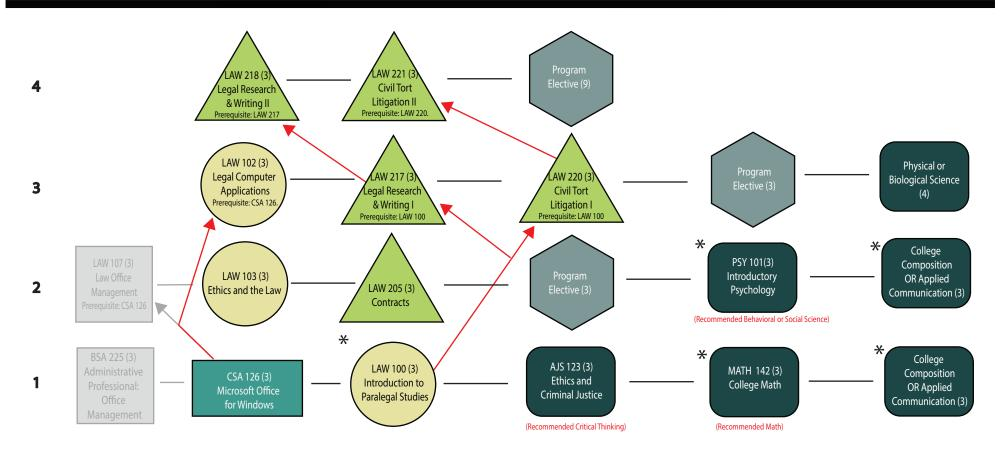
AAS Paralegal Studies

61 CREDITS

Description: This flowchart is designed to display certificates embedded within degrees, and to quickly identify course prerequisites to assist in planning the order in which courses should be taken. The red arrow \rightarrow indicates when a course is a prerequisite for another course.

Instructions: This flowchart uses a bottom-up approach. Begin on Line 1 at the bottom of the chart. The General Education requirements are grouped together on the right of the chart, with program requirements to the left of the General Education requirements. The courses can be taken in any order, but if your goal is to achieve the Associate degree, it is recommended that you take all of the courses on Line 1, then all of the courses on Line 2, and so forth. You could also begin with courses in an embedded certificate(s), and progress to other requirements after certificate attainment. Click the buttons below to view how the certificates are embedded within the Associate degree.






*Program Elective Options: AJS 109 (3), AJS 260 (3), AJS 278 (3), AJS 290 (3), LAW 104 (3), LAW 107 (3), LAW 202 (3), LAW 203 (3), LAW 204 (3), LAW 296 (3), LAW 298 (3).

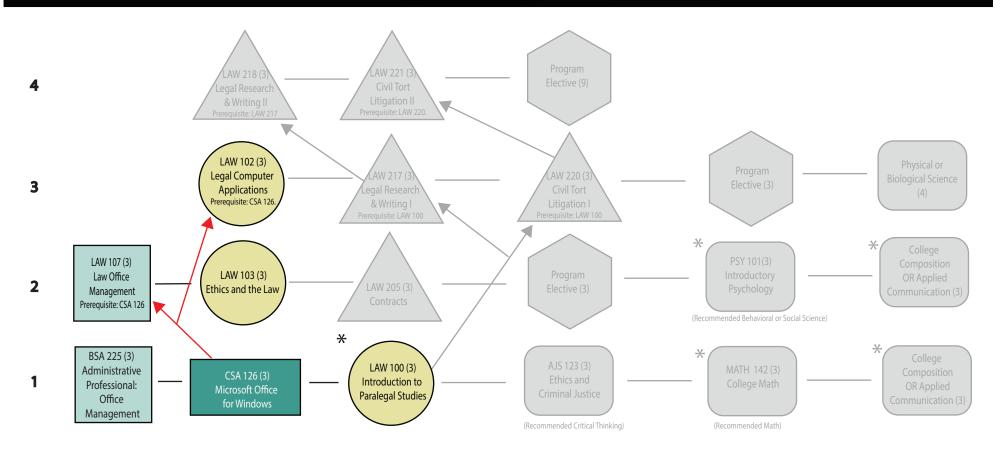
Legal Office Clerk Certificate

18 CREDITS

Description: This flowchart is designed to display certificates embedded within degrees, and to quickly identify course prerequisites to assist in planning the order in which courses should be taken. The red arrow \rightarrow indicates when a course is a prerequisite for another course.

Instructions: This flowchart uses a bottom-up approach. Begin on Line 1 at the bottom of the chart. The General Education requirements are grouped together on the right of the chart, with program requirements to the left of the General Education requirements. The courses can be taken in any order, but if your goal is to achieve the Associate degree, it is recommended that you take all of the courses on Line 1, then all of the courses on Line 2, and so forth. You could also begin with courses in an embedded certificate(s), and progress to other requirements after certificate attainment. Click the buttons below to view how the certificates are embedded within the Associate degree.






*Program Elective Options: AJS 109 (3), AJS 260 (3), AJS 278 (3), AJS 290 (3), LAW 104 (3), LAW 107 (3), LAW 202 (3), LAW 203 (3), LAW 204 (3), LAW 296 (3), LAW 298 (3).

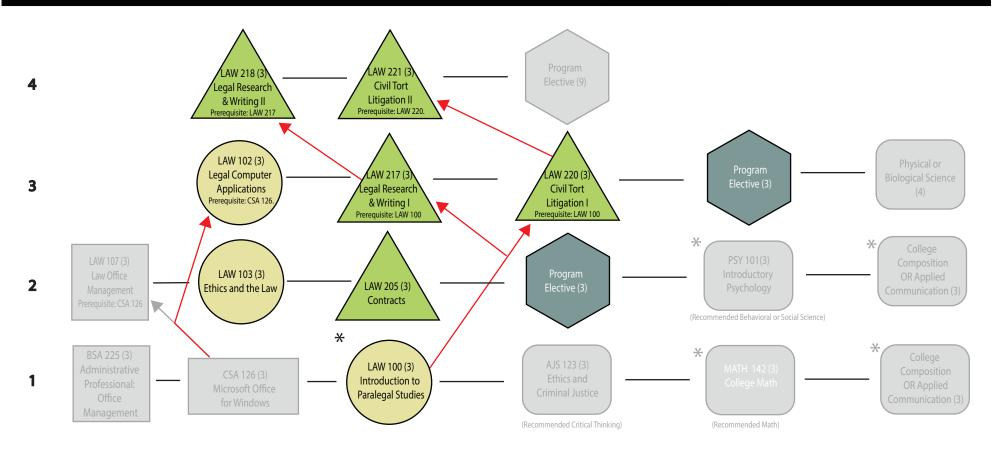
Paralegal Studies Certificate

30 CREDITS

Description: This flowchart is designed to display certificates embedded within degrees, and to quickly identify course prerequisites to assist in planning the order in which courses should be taken. The red arrow \rightarrow indicates when a course is a prerequisite for another course.

Instructions: This flowchart uses a bottom-up approach. Begin on Line 1 at the bottom of the chart. The General Education requirements are grouped together on the right of the chart, with program requirements to the left of the General Education requirements. The courses can be taken in any order, but if your goal is to achieve the Associate degree, it is recommended that you take all of the courses on Line 1, then all of the courses on Line 2, and so forth. You could also begin with courses in an embedded certificate(s), and progress to other requirements after certificate attainment. Click the buttons below to view how the certificates are embedded within the Associate degree.





*Program Elective Options: AJS 109 (3), AJS 260 (3), AJS 278 (3), AJS 290 (3), LAW 104 (3), LAW 107 (3), LAW 202 (3), LAW 203 (3), LAW 204 (3), LAW 296 (3), LAW 298 (3).